ARCHITECTURAL LOUVRE



CI/SFB 57.7 Xh Louvres 6 JUNE 2012

INTEGRATED LOUVRE SYSTEMS





WGK75 & WGK100

INTRODUCTION

As one of the UK's leading manufacturers of HVAC equipment and with over 50 years of engineering experience, Gilberts have long been recognised as a Company who bring quality, design and creativity to new challenges.

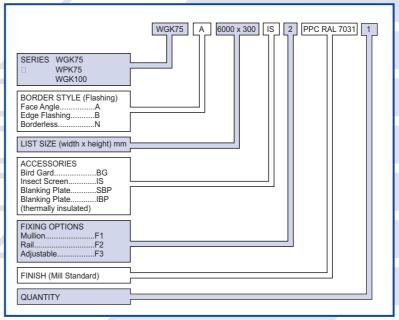
With modern building architecture continually re-defining what is possible, conventional louvre systems struggle to keep pace with current aesthetic fashions and structural interfaces.

The sizes, shapes and functionality of modern louvre system requirements present manufacturers and installers alike with challenges that 10 years ago would not have been imagined.

To help overcome these site related difficulties whilst maintaining a recognisable louvre profile, Gilberts have created a range of 3 different site assembly louvres.



ORDERING SPECIFICATION



Featuring a unique clip-on blade arrangement the 3 louvre systems are ideally suited for large screen or unusual profile applications. Raked and curved head, mitred ends, insulated and dummy sections are all catered for in this new design.

Bird Guard, Insect Screen and Blanking Plates form part of a range of standard accessories that can be incorporated as the louvre installation progresses.

A buildings profile can often change as the structure develops. Last minute variations in size or shape can be readily accommodated by the flexible nature of this louvre design. In addition the louvres can be supplied with a variety of inclusive features such as:

- · Internal/External Mitred Corners
- Raking Cills and Heads
- · Dummy Blanked and Active Sections
- Single and Double Hinged Doors

SERIES OPTIONS

WGK75 Standard weather or screening louvre comprising of 1.6 mm Louvre Blades on 75mm pitch in a choice of different

border styles

WPK75 Medium/High Efficiency System. Comprises of 1.6 mm louvre blades on a 75mm pitch in a choice of different border styles.

WGK100 Standard weather or screening louvre comprising of 1.6 mm Louvre Blades on 100mm pitch in a choice of different border styles

SIZE RANGE

Blades are normally supplied in 2000mm lengths and mullions in 1950mm lengths. Other Blade lengths are available if required.

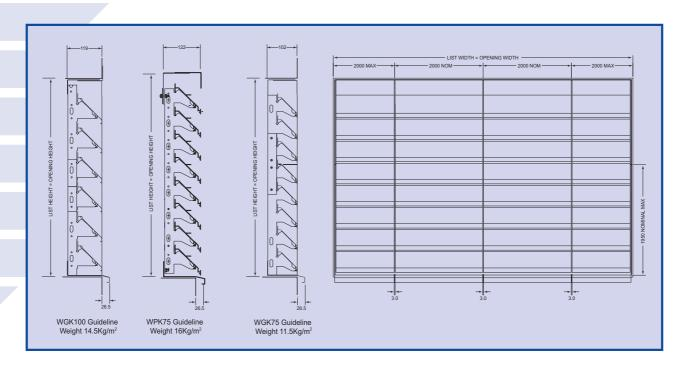
FIXING

Series WPK/WGK offers 3 principle fixing arrangements. Standard fixing is via M6 bolts directly through the blade clip/mullion arrangement into the surrounding structure on a recommended 1000 mm (max) centres. Alternatively a secondary rail or an adjustable bracket option can be selected. Other fixings can be provided to suit interface requirements.

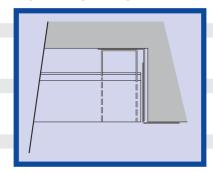
FINISH

Polyester Powder Coatings and PVF Finishes are available. Please specify type and BS/RAL code when ordering.

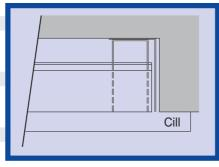




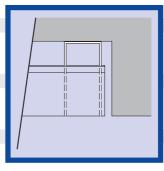
BORDER STYLES



FACE FLASHING - TYPE A

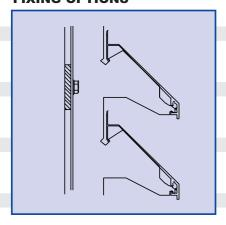


EDGE FLASHING - TYPE B

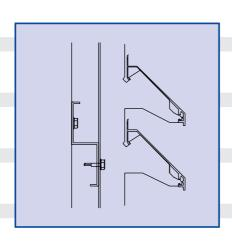


BORDERLESS - TYPE N (NO FLASHING)

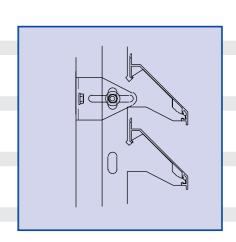
FIXING OPTIONS



MULLION FIXING - TYPE F1 (STD)



RAIL FIXING - TYPE F2



ADJUSTABLE BRACKET FIXING - TYPE F3

ARCHITECTURAL LOUVRE



Other Ranges Available Include:

- Mechanical Louvres
- High Performance Louvres
- Acoustic Louvres
- Penthouse Louvres & Door Sets
- Moveable Blade Louvres



Head Office and Works, GILBERTS (BLACKPOOL) LTD Gilair Works, Clifton Road, Blackpool, Lancashire FY4 4QT, Telephone (01253) 766911, Fax (01253) 767941

E-Mail: sales@gilbertsblackpool.com website: www.gilbertsblackpool.com